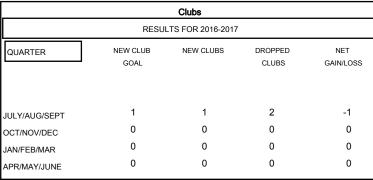


MONTHLY MEMBERSHIP PROGRESS REPORT

District 320 E

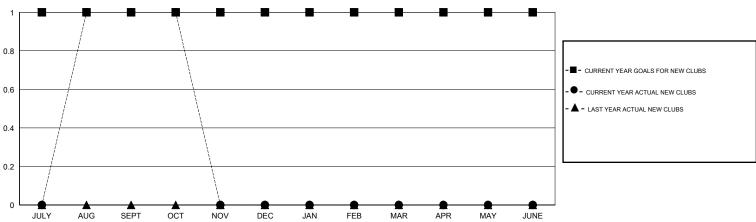
Results as of: 10/31/2016

GMT: OPEN LOCATION INDIA GMT CA 6

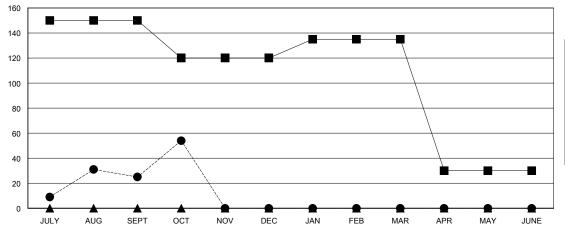


		Members				
RESULTS FOR 2016-2017						
QUARTER	NEW MEMBER GOAL	CHARTER AND NEW MEMBERS ADDED	DROPPED MEMBERS	NET GAIN/LOSS		
JULY/AUG/SEPT OCT/NOV/DEC	150 -30	174 43	149 14	25 29		
JAN/FEB/MAR APR/MAY/JUNE	15 -105	0	0	0		

GOALS AND ACTUAL NEW CLUBS CUMULATIVE



GOALS AND ACTUAL MEMBERS CUMULATIVE



= - c	CURRENT YEAR GOALS FOR NEW
IEMBE	RS

- CURRENT YEAR ACTUAL MEMBERS

- ▲ - LAST YEAR ACTUAL MEMBERS

DROPPED CLUBS: 2	
DROPPED MEMBERS	
DECEASED	3
CLUB CANCELLED	17
OTHER	143
TOTAL	163

25 CLUBS OF 58 ADDED 1 OR MORE NEW MEMBERS	GENDER DISTRIBUT MALE FEMALE	I <u>ION</u> 1,762 (71.42%) 705 (28.58%)
CLICK HERE FOR HEALTH ASSESSMENT DATA	FAMILY UNIT MEMBERS HEAD OF HOUSEHOLD	1,578 638

NON-HEAD OF HOUSEHOLD

940